Screw Compressors

Below 37 kW









People.
Passion.
Performance.



People. Passion. Performance.



For Chicago Pneumatic, it isn't just about products. We value our endusers' and distributors' **performance**, and do our ultimate best to make it **easy to work** with us while providing **reliable products with a passion**.

- Broad product portfolio of robust compressors & tools
- Decades of experience & innovation
- 100% committed distributor partnership

This is how we keep you productive at all times, meeting the needs of professionals in vehicle service, general industry and construction around the globe.

People. Passion. Performance.

Define your needs, our broad

Going for our extensive offer of oil-injected screw compressors below 37 kW, you choose for **reliable performance**, **Trustworthy technology** and **increased efficiency**. These ranges are also suitable for more demanding applications and can be deployed in harsh working conditions.



Noise level	70-80 dB(A)
Vessel size	200, 270 or 500 L
FAD	220 - 1631 l/min
Power	3-20 hp / 2,2-15 kW
Pressure	8 - 13 bar
Weight	115 - 354 kg



CPM

Noise level	Silent: 61-71 dB(A)
Vessel size	0, 200, 270, 500 L
FAD	240 - 1860 l/min
Power	3-20 hp / 2,2-15 kW
Pressure	8 - 13 bar
Weight	99 - 360 kg

User benefits

- Simple installation & easy maintenance
- Instinctive and easy to use
- Stable operations (constant pressure)
- Trustworthy technology and new inhouse designed air ends
- Up to 30% more energy efficient than an equivalent power sized Piston compressor

User benefits

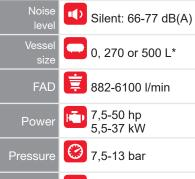
- Easy and user-friendly operation
- Robust design, ready to operate in hard working conditions
- Fast and easy maintenance, all consumables are easy to reach and maintain
- Complete and compact solution including air reicever and dryer
- Quiet operation allowing installation close to the workplace



offer does the rest

On top of that, these units are **compact, easy to service** and **quiet**, and thus suitable to install in or close to the workshop (f.e. service garage or small assembly line).







251-905 kg

User benefits

- In-house designed air end suitable for continuous duty and very hard working conditions.
- Long lasting belts and reliable belt tensioning system for excellent performance (CPA-CPB)
- High efficient gear transmission for low cost maintenance and reliable operation (CPBg)
- Good positioning of service items for easy servicing
- Save space and installation costs with tank-mounted installations with dryer
- Increased operating comfort through reduced noise levels

CPVS - CPVSd



Noise level	Silent: 69-77 dB(A)
Vessel size	0, 270 or 500 L*
FAD	300-6000 l/min



Power 10-50 hp 7,5-37 kW

Pressure 5,5 - 12,5 bar

Weight 280-925 kg

User benefits

- Inverter technology perfectly matching the air flow with the air demand saving energy costs up to 30%
- Highly efficient element ensures low energy consumption and long term performance
- Highly efficient belt transmission reducing energy consumption
- Direct driven transmission for further energy saving (CPVSd)
- Protects your air network against rust and corrosion thanks to integrated solutions (dryer, air filter,...)
- User-friendly controller for full control



CPN Series 3 - 20 hp / 2,2 - 15 kW





The CPN screw compressors are up to 30% more energy efficient than an equivalent power sized piston compressor. The CPN is also designed to work continuously if needed, this allows you to get 100% performance, 24 hours a day, from your equipment without fearing a single fail.



CPN 5,5 - 200 L + Dryer



Simple installation

The compressor, equipped with simple automatic controls, is ready for immediate installation and fitted with an air receiver.



Easy maintenance

Almost no panels to be removed in case of maintenance and strategic placement of components to facilitate maintenance.



Reduced power consumption

Due to rotary technology, the CPN consumes up to 30% less power compared to a traditional piston compressor.



Constant pressure

The combined and continous action of the spinning element generates air flow delivery without pulsations, granting you the stability you need.



New generation air ends

New generation air ends guarantee superior efficiency, durability and reliability









Time to convert to screw technology!

- Up to 30% more energy efficient than an equivalent power sized piston compressor
- Designed to work continuously
- 24/7 performance without any risk of failure
- Pressure stability and no pulsation compared to piston compressors.

Technical Table		ቹ [l/min]		H	-	••	М			
Туре	8 bar version	10 bar version	13 bar version	hp	kW	dB(A)	L x W x H (mm)			
		200	L Tank Moun	ted (+ Drye	er)					
CPN 3	297	220	na	3	2,2	72	1440 x 680 x 1250			
CPN 4	350	280	na	4	3	73	1440 x 680 x 1250			
CPN 5,5	495	415	na	5,5	4	74	1440 x 680 x 1250			
CPN 7,5	641	557	na	7,5	5,5	76	1440 x 680 x 1250			
CPN 10	948	802	na	10	7,5	75	1440 x 680 x 1250			
		270	L Tank Moun	ted (+ Drye	er)					
CPN 3	297	220	na	3	2,2	72	1550 x 680 x 1280			
CPN 4	350	280	na	4	3	73	1550 x 680 x 1280			
CPN 5,5	495	415	na	5,5	4	74	1550 x 680 x 1280			
CPN 7,5	641	557	na	7,5	5,5	76	1550 x 680 x 1280			
CPN 10	948	802	na	10	7,5	75	1550 x 680 x 1280			
CPN 15	1408	1265	na	15	11	76	1550 x 718 x 1322			
CPN 20	1631	1473	na	20	15	78	1550 x 718 x 1322			
	500 L Tank Mounted (+ Dryer)									
CPN 15	1408	1265	1034	15	11,0	76	1935 x 718 x 1453			
CPN 20	1631	1473	1224	20	15	78	1935 x 718 x 1453			

For weights and part numbers, please contact your local customer center All units are also available in 60 Hz, please contact your local sales respresentative for more information.

CPM Series 3 - 20 hp / 2,2 - 15 kW



The perfect solution for the small businesses.

Easy to use, efficient and reliable, the CPM Series meets the compressed air demands of tire shops, paint shops, car dealers, maintenance shops, etc. Easy to use and quiet by design, the CPM can be installed almost anywhere in the workshop, without disturbing your working environment. Base mounted or tank mounted, with or without dryer, the CPM is a complete solution for your business.



CPM 15 - 500 L + Dryer



Total reliability

The complete unit is designed to operate at ambiemt temperatures up to 46° C / 115° F.



Efficient cooling

An oversized ventilation ensures low internal temperatures, making your compressor more live better and longer.



Built to last

Patented rotary screw element alows you to work on continuous duty and very hard working conditions.



Cost effectient maintenance

All the main components are easily acessible, ensuring fast and simple maintenance.



Smart monitoring and control

ES 4000 Basic Controller makes operation very simple with warning and service alarms. (only for 10 - 20 hp models)









Complete solution design

- Compact and complete solution with a very small footprint.
- Save space and money with tank-mounted installations with dryer and filters.
- The complete solution not only saves instalattion costs, but also reduces the risk of air leakages in the compressor room.

Technical Table	\Rightarrow [l/min]				Ъ	■()	Ю		
Туре	8 bar version	10 bar version	13 bar version	hp	kW	dB(A)	L x W x H (mm)		
			Base mou	ınted					
CPM 3	297	240	na	3	2,2	61	620 x 612 x 995		
CPM 4	443	320	na	4	3	61	620 x 612 x 995		
CPM 5,5	560	470	na	5,5	4	62	620 x 612 x 995		
CPM 7,5	697	600	na	7,5	5,5	64	620 x 612 x 995		
CPM 10 M	1008	920	na	10	7,5	64	650 x 642 x 995		
CPM 10	1140	996	780	10	7,5	65	850 x 720 x 980		
CPM 15	1620	1416	1152	15	11	69	850 x 720 x 980		
CPM 20	1860	1680	1332	20	15	71	850 x 720 x 980		
		200	L Tank Mount	ted (+ Dry	er)				
CPM 3	297	240	na	3	2,2	61	1429 x 612 x 1300		
CPM 4	443	320	na	4	3	61	1429 x 612 x 1300		
CPM 5,5	560	470	na	5,5	4	62	1429 x 612 x 1300		
CPM 7,5	697	600	na	7,5	5,5	64	1429 x 612 x 1300		
CPM 10 M	1008	920	na	10	7,5	66	1429 x 642 x 1300		
500 L Tank Mounted (+ Dryer)									
CPM 10	1140	996	780	10	7,5	65	1945 x 720 x 1468		
CPM 15	1620	1416	1152	15	11	69	1945 x 720 x 1468		
CPM 20	1860	1680	1332	20	15	71	1945 x 720 x 1468		

For weights and part numbers, please contact your local customer center All units are available also installed on 270 L air vessel

All units are also available in 60 Hz, please contact your local sales respresentative for more information.

CPA / CPB Series 7,5 - 40 hp / 5,5 - 30 kW





The ultimate all-in-one solution

Chicago Pneumatic introduced the CPA-CPB Series more than a decade ago. And in this period of time a strong reputation of quality and top performance was built. But, apart from this remarkable past, the design and philosophy have evolved to match new customer needs: a beautiful all-in-one, powerful and silent screw compressor. That's what the CPA-CPB Series is!

A seamless product in terms of user-friendliness, reliability and life duration, which makes this series, "the screw compressor" for tough and hard working conditions.



CPA 20 - 500 L



Low noise levels

Insulation foam, deflectors and antivibration pads assure low noise levels.



Easy and fast maintenance

Enabled by good positioning of service items: belts, oil and filters.



ES3000 and ES4000

Unique control units, specially programmed for Energy Saving.



Built to last

Designed for continuous duty and very hard working conditions.



Small footprint

Compresses, stores and processes air using just 1,5 m².







Innovative design concept

The CPA-CPB Series can be configured as an ultimate all-in-one solution that includes:

- Air receiver 270 or 500 L (available for units up to 30 hp)
- Refrigerant dryer
- Automatic drain
- Line filter

Forget about complex and costly installations. Simply connect the power, connect the piping and press START!

Technical Table				H	•		W
Туре	8 bar version	10 bar version	13 bar version	hp	kW	dB(A)	L x W x H (mm)
CPA Base mounted							(+ Dryer)
CPA 7,5	882	702	na	7,5	5,5	62	1065 x 665 x 1070 (1065 x 665 x 1070)
CPA 10	1242	1080	828	10	7,5	63	1065 x 665 x 1070 (1065 x 665 x 1070)
CPA 15	1674	1506	1212	15	11	65	1065 x 665 x 1070 (1065 x 665 x 1070)
CPA 20	2328	2106	1686	20	15	67	1065 x 665 x 1070 (1065 x 665 x 1070)
		Tankmounte	ed models are ava	ailable on	270 and 5	00 L vesse	els
			CPB Base	mounte	d		(+ Dryer)
CPB 25	2771	2501	1959	25	18,5	72	1204x805x1220 (1659x805x1220)
CPB 30	3511	3011	2612	30	22	74	1204x805x1220 (1659x805x1220)
CPB 40	3893	3502	2942	40	30	77	1204x805x1220 (1659x805x1220)
		Tankmo	unted models are	e available	on a 500	L vessel	

For weights and part numbers please contact your local customer center All units are also available in 60 Hz, please contact your local sales respresentative for more information.

CPBg Series 30-50 hp /22-37 kW gear driven




Strong, reliable, efficient.

With this range, Chicago Pneumatic sets a new standard in high efficiency, low noise level and outstanding reliability. These units come with a new element, a high performance gear box and premium efficiency motors.

Quiet and available with a dryer, water separator and filters, this machine can easily be installed in a compressor room or in the work place close to the air usage point.

The wide range of options allows you to easily customize your CPBg while its unique design satisfies your needs in terms of user-friendliness, reliability and lifetime duration. All in all, the ideal screw compressor for high energy efficiency and hard working conditions.



CPBg 40



Low noise levels

The new element and gearbox combined with the deep sound insulation result in a very low sound level



Easy and fast maintenance

Easy maintenance and very low pressure drop thanks to the new oil separation



ES4000

A unique control unit, specially programmed for energy saving. ES4000 advanced as an option.



Energy recovery

Recover up to 75% of the energy spent to produce compressed air improving your production efficiency



Air quality package

CPBg is available with dryer, water separator drain and post filter for improved quality air.









Gear drive for high efficiency

The CPBg series offers you outstanding efficiency and great reliability thanks to the new element combined with robust gearbox technology and premium efficiency motors (IE3).

Add a revised lay-out, a big oil separator and coolers to that and you have a compressor that will grant you total peace of mind.

Technical Table	₹ [l/min]					Þ	•••	Ю
Туре	7,5 bar version	8,5 bar version	10 bar version	13 bar version	hp	kW	dB(A)	L x W x H (mm)
CPBg gear								(+ Dryer)
CPBg 30*	3867	3650	3317	2867	30	22	68	1320 x 830 x 1555 (1320 x 830 x 1555)
CPBg 35	4517	4300	3933	3417	35	26	69	1320 x 830 x 1555 (1320 x 830 x 1555)
CPBg 40	5467	5000	4583	4000	40	30	70	1320 x 830 x 1555 (1810 x 830 x 1555)
CPBg 50	6167	5650	5067	4583	50	37	71	1320 x 830 x 1555 (1810 x 830 x 1555)

^{*} Available only 400 V 50 Hz IEC-CE

For weights and part numbers please contact your local customer center.

All units are also available in 60 Hz, please contact your local sales respresentatitve for more information.

CPVS Series 20 - 40 hp / 15-30 kW belt driven





Compressed air that pays for itself

The Chicago Pneumatic Variable Speed compressor series CPVS allows you to drastically reduce your operating costs when your equipment is not working at full capacity all day long. Basically the inverter reduces the motor speed to match your air consumption and as a result, you save energy and money.

The CPVS is great as a stand-alone machine or networked to a load-unload CP compressor where it can function as a master and regulate the air delivery for the whole site.



CPVS 25 hp - 500 L



Low noise levels

Insulation foam, deflectors and antivibration pads assure low noise levels.



Easy and fast maintenance

Enabled by good positioning of service items: belts, oil and filters.



ES3000

A unique control unit, specially programmed for energy saving.



Built to last

Designed for continuous duty and very hard working conditions.



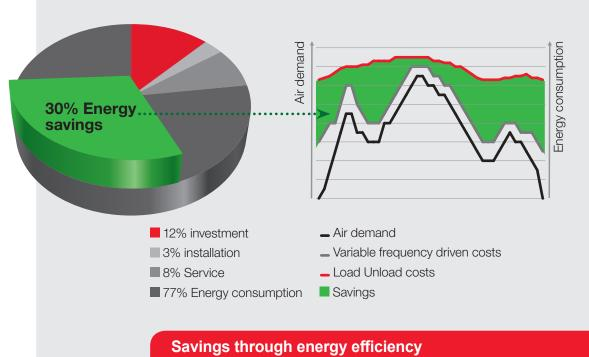
Small footprint

Compresses, stores and processes air using just 1,5 m².









Energy costs represent about 70% of the total operating cost of your compressor over a 5 year period. That's why reducing the operating cost of a compressed air solution should be a major focus. Variable frequency driven compressors can cut the energy bill of your compressor by up to 30%.

Technical Table	≢ I/min		i iii		0	•	Ю			
Туре	min.	max.	hp kW		Bar	dB(A)	L x W x H (mm)			
	CPVS 20-40						(+ Dryer)			
CPVS 20/8 *	660	2250	20	15	5,5 - 9,5	69	1204 x 805 x 1220 (1659 x 805 x 1220)			
CPVS 20/10 *	470	2210	20	15	7,5-12,5	69	1205 x 805 x 1220 (1659 x 805 x 1220)			
CPVS 25/8 *	880	3170	25	18,5	5,5 - 9,5	72	1206 x 805 x 1220 (1659 x 805 x 1220)			
CPVS 25/10 *	670	2730	25	18,5	7,5-12,5	72	1207 x 805 x 1220 (1659 x 805 x 1220)			
CPVS 30/8 *	1020	3620	30	22	5,5 - 9,5	74	1208 x 805 x 1220 (1659 x 805 x 1220)			
CPVS 30/10 *	850	3240	30	22	7,5-12,5	74	1209 x 805 x 1220 (1659 x 805 x 1220)			
CPVS 40/8	1240	4170	40	30	5,5 - 9,5	77	1210 x 805 x 1220 (1659 x 805 x 1220)			
CPVS 40/10	980	3640	40	30	7,5-12,5	77	1211 x 805 x 1220 (1659 x 805 x 1220)			
	* Tankmounted models are available up to 30 hp and on a 500 L vessel									

For weights and part numbers please contact your local customer center All units are also available in 60 Hz, please contact your local sales respresentative for more information.

CPVSd Series 10-20 hp / 7.5-15 kW and 30-50 hp / 22-37 kW direct driven





Optimize your energy consumption


Introducing direct driven transmission in its variable speed range of compressors, Chicago Pneumatic sets a new mile stone in compressed air. The new design, fully dedicated to variable speed applications, grants a maximum of energy saving, very high flexibility, and very low ownership costs.

Thanks to the air receiver (available up to 20 hp), the integrated dryer and the quality air devices available, you can complete your installation in a very compact and cost competitive way.

A wide range of options make these machines easy to customize and tailored to meet each customer's needs.



CPVSd 40 hp - 500 L + Dryer



Low noise levels

Both the new elements (direct coupled) combined with the deep sound insulation results in a very low sound level



Easy and fast maintenance

Fast and easy serviceability, all the service components placed close to front panel



ES4000

A unique control unit, specially programmed for energy saving. ES4000 advanced as option



Energy saving


The new generation of elements combined with the new converters and the highly efficient transmissions result in high flexibility and efficiency

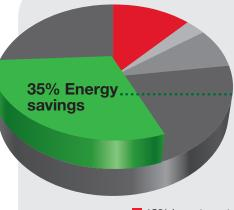


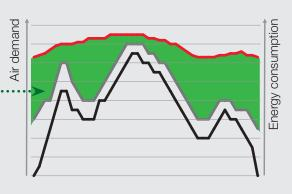
Quality air package

CPVSd is available with dryer, water separator drain and post filter for improved quality air.









- 12% investment
- 3% installation
- ■8% Service
- 77% Energy consumption
- Air demand
- Variable frequency driven costs
- Load Unload costs
- Savings

Direct drive for outstanding efficiency

The direct driven transmission combined with the high frequency motor result in a very wide turn down and very low specific energy requirement at each speed. The new generation of air ends with very strict tolerances grant outstanding volumetric efficiency resulting in a very low energy consumption.



Technical Table	\\$\\\\\\\\\\\\\\\\\\\\\\\\\\\\\\\\\\\		i		i ii		0	••	W
Туре	min @7bar	max @7bar	hp kW		Bar	dB(A)	L x W x H (mm)		
	CPVSd direct driven						(+ Dryer)		
CPVSd 10*	272	1225	10	7.5	5.5-12.5	62	995 x 655 x 1045 (1415 x 655 x 1045)		
CPVSd 15*	265	1823	15	11	5.5-12.5	64	995 x 655 x 1045 (1415 x 655 x 1045)		
CPVSd 20*	258	2217	20	15	5.5-12.5	65	995 x 655 x 1045 (1415 x 655 x 1045)		
CPVSd 30**	767	4050	30	22	5.5-12.5	68	1320 x 830 x 1555 (1320 x 830 x 1555)		
CPVSd 35	767	4617	35	26	5.5-12.5	69	1320 x 830 x 1555 (1320 x 830 x 1555)		
CPVSd 40	1000	5450	40	30	5.5-12.5	70	1320 x 830 x 1555 (1810 x 830 x 1555)		
CPVSd 50	1067	6000	50	37	5.5-12.5	71	1320 x 830 x 1555 (1810 x 830 x 1555)		
	*Availab	le also Tank m	nounted (27	0 - 500 L) -	** Available	only 400 V-	50 Hz IEC-CE		

For weights and part numbers please contact your local customer center.

All units are also available in 60 Hz, please contact your local sales respresentatitve for more information.



Since 1901 the Chicago Pneumatic name has represented reliability and attention to customer needs, with construction, maintenance and production tools and compressors designed for specific industrial applications. Today, Chicago Pneumatic has a global reach, with local distributors around the world.

Our people start every single day with a passion to research, develop, manufacture and deliver new products that are meant to meet your needs not only today, but tomorrow as well. To learn more, visit **www.cp.com**.

For more information, please contact your CP partner:	6999610315

Use only authorized parts. Any damage or malfunction caused by the use of unauthorized parts is not covered by Warranty or Product Liability.

